

Catylist Commercial Real Estate Technology

Catylist Research

For Cincinnati, the State of Ohio and nationally an all-in-one "full inventory", "research" and "marketing" platform that provides the information needed to make data-driven decisions regarding commercial properties



20,000 BROKERS

Each day, over 20,000 brokers use the Catylist platform to find opportunities across North America.

70 + ASSOCIATION PARTNERS

Over 70 REALTOR associations across the U.S. and Canada use the Catylist platform, connection markets regionally and nationally.

50 + MARKETS

The Catylist Member Network spans across 50 markets, from metropolitan areas to multi-state regions.

Association Partners

United States

AIR Commercial Real Estate Association Baldwin County Association of REALTORS® California Desert Association of REALTORS® Cape Fear REALTORS®

Catylist Arkansas

Central Florida Commercial Assn of REALTORS® Central Panhandle Association of REALTORS® Charleston Trident Association of REALTORS® Charlotte Region Commercial Board of REALTORS® Charlottesville Area Association of REALTORS® Columbus REALTORS®

Couer d'Alene Traders Club

Commercial Aliance of REALTORS® West Michigan Commercial Association of REALTORS® New Mexico Commercial Association of REALTORS® Nichigan Commercial Board of REALTORS® Michigan Commercial Brokers Association Deriver Metro Commercial Association of REALTORS® Emerald Coast Association of REALTORS® Florida Gulfcoast Commercial Assn of REALTORS® Greater Baton Rouge Association of REALTORS® Greater Baton Rouge Association of REALTORS® Greater Chattanooga REALTORS® Greater El Paso Association of REALTORS® Greater El Paso Association of REALTORS® Greater Hartford Association of REALTORS® Greater Louisville Association of REALTORS® Greater Louisville Association of REALTORS® Greater Tulsa Association of REALTORS®

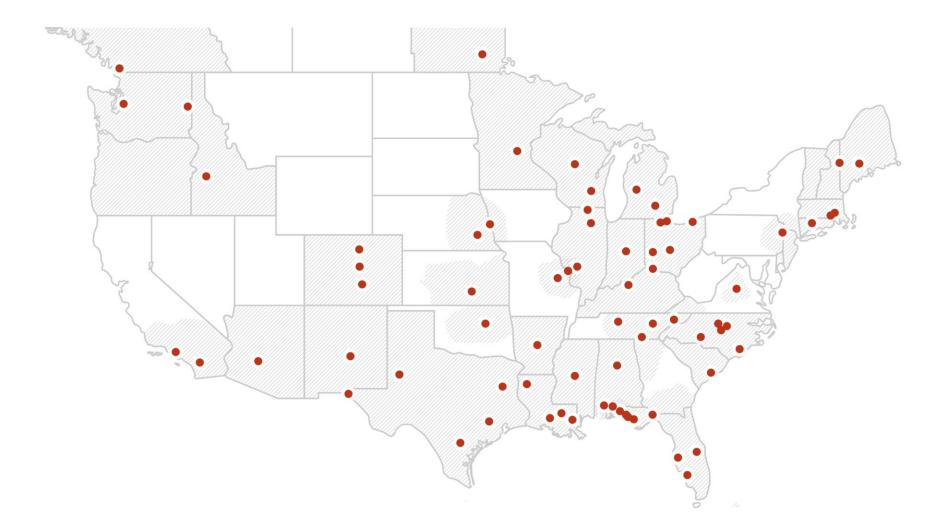


Greater Tyler Association of REALTORS® High Point Regional Association of REALTORS® Houston Association of REALTORS® Indiana Real Estate Data (IRED) Knoxville Area Association of REALTORS® Lubbock Association of REALTORS® Maine Commercial Association of REALTORS® Minnesota Commercial Association of REALTORS® Mobile Area Association of REALTORS® My Florida Regional MLS Mississippi Commercial Association of REALTORS® Navarre Area Board of REALTORS® New Hampshire Comm. Investment Board of FIEALTORS® New Orleans Metropolitan Assn of REALTORS® North Central Jersey Association of REALTORS® Northern Illinois Commercial Assn of REALTORS® Northeast Tennessee Association of REALTORS® Northwest Louisiana Association of REALTORS® Omaha Area Board of REALTORS® Pensacola Association of REALTORS® REALTOR® Association of Acadiana REALTOR® Association of Sarasota and Manatee CID REALTORS® Association of Lincoln REALTORS® Association of Northeast Wisconsin REALTORS® Commercial Alliance Massachusetts REALTORS® of South Central Kansas Rhode Island Comm & Appraisal Board of REALTORS® Rockford Area Association of REALTORS® Royal Palm Coast REALTOR® Association South Texas Commercial Association of REALTORS® St. Charles REALTORS® St. Louis REALTORS® State-wide MLS Rhode Island Tallahassee Board of REALTORS® Vermont Commercial Investment Board of REALTORS® Winston-Salem Regional Association of REALTORS®

Canada

Real Estate Board of Greater Vancouver Winnipeg REALTORS®

Catylist Markets



Is Cincinnati a Researched Market?

Cincinnati is Fully Researched




Comprehensive Verified with Multiple Sources Team of Professionals

- Start with every commercial parcel in a market
- Normalize parcels and ownership data into property records with detailed characteristics
- Categorize properties into organized sets of data
- Attach imagery, listings, transactions and people to completed property records
- Proactively collect information rather than rely on brokers or others to publish
- Team of researchers who maintain data on an ongoing basis

RESEARCH ON DEMAND

Need information on a property that's not currently in the system?

Our research team is standing by to assist through our Research on Demand feature.



Property Centric Model



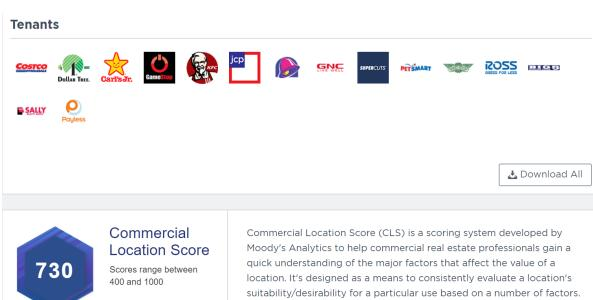
Retail Package

Location Score by Moody's | Retail Logos | Drive Times | Demographics | Traffic Counts...





Population by Distance and Age (2018)



Learn More

Click to verify with Moody's

35,000 30,000 25,000 20.000 15.000 10,000 5,000 🗖 10 Mile 🔲 3- Mile 📕 5- Mile Home Ownership 3 Minute **Ethnicity within 5 Minute** Hispanio -Owners Home Ownership 5 Minute Pacific Islander: Blac Native Americ Owners Pacific Home Ownership 10 Minute **Employment by Distance** Distance Employed 6,995 Inemployer ient Rate 3-Minute 3.37 % 23,535 7.41 % 5-Minute 1,890 10-Minut 112,490 8.314 10.38 %

FEATURES & FUNCTIONALITY



- Property-centric database
- Availabilities, sale & lease comps
- Parcel boundary maps
- Ownership information
- Tenant data
- Block-level demographics

- Traffic counts
- Geospatial searching
- Google Earth integration
- Custom-branded reports
- Email marketing service
- Retail site selection tool

Lead Generation



Two Single Tenant Trophy Assets

The Properties are a legacy opportunity to purchase a single tenant, net leased restaurant in the two of the most highly desirable areas in Phoenix, Arizona. The Properties are located in Arcadia and the 7th Street Corridor. where real estate is at a premium and opportunities to acquire real property are rare

Single tenant NNN opportunity with 10% increases every 5 years. Current lease term is 15 years

Broadcast Email

Send listings straight to inboxes, utilizing Catylist's up-to-date distribution list. Uncover market opportunities faster.



Commercial Exchange 468 119

Leads Metrics

Catylist

Close deals faster by using the user-friendly leads dashboard, providing you with metrics about who's looking at your listings.



National Exposure

Sign Up

Search For Lease

Search For Sale

Our national public-facing Commercial Exchange puts your listings in front of thousands of brokers across North America.

National Public Search – Commercial Exchange All Catylist Member Listings Get Elevated



200K+ LISTINGS AVAILABLE SQFT FOR SALE/LEASE 1.2 Million

Listing Exposure to Tenants and Buyers

st. Transfer Dave

123 10 - 125 12 Acrual 5

0%

60 Dans

CBRE

1,035 57 322 50 - 125 50 Armuni 17

his number lies Market Deniel Division

Pour 2 Suite 22 Market Center Open lands 200 J

South Address

1050 Plant 3. David: CO SCIDE (Adding wine Data)s

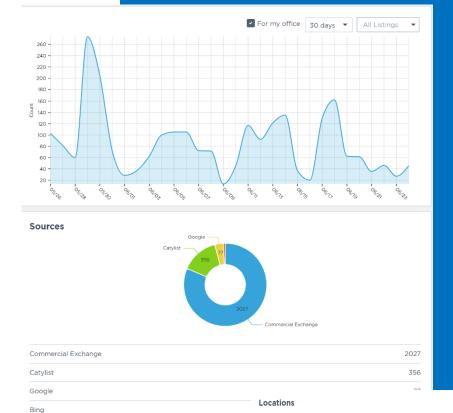
For Members



The ultimate lead generation tool for Catylist Network members

LAUNCHED 2019





TRAFFIC & LEADS DASHBOARD

- View traffic and source
- Analyze individual listings or all company listings
- Print traffic report to share with clients

Top US CIties			
Denver, Colorado	841	India	24
Littleton, Colorado	212	Puerto Rico	18
Aurora, Colorado	148	Switzerland	16
Parker, Colorado	137	Israel	14

75

72

Japan

Afghanistan

San Antonio, Texas

Dallas, Texas

12

12

Creating connections through custom-built technology, tailored to the Cincinnati Metro

> Catylist powers commercial real estate software for more than 50 markets across the U.S. and Canada.

Thank you for trusting us to power your CRE database and technology.

